SWING ARM MOUNT PNR I 42 - 71" WALL MOUNT

FEATURES

CENTRIS® FINGERTIP TILT

Select the perfect tension for your screen's center of gravity to achieve smooth fingertip tilt. Screen angle stays set until you decide to re-adjust.

POST-INSTALLATION HEIGHT ADJUSTMENT 2 Adjust height up to 1" (25 mm) after mount is installed for ultimate flexibility.

CLICKCONNECT® LATCHING

Hear an audible click when the screen engages with the mount. Easy to connect/disconnect no tools needed!

EXTENDS UP TO 25"

3

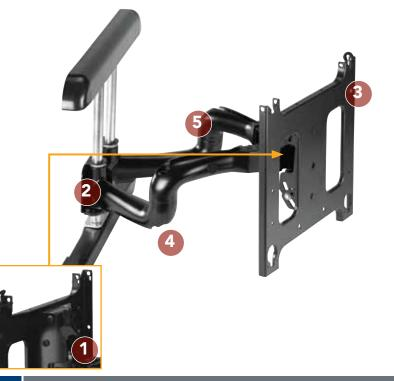
Extends up to 25" (635 mm) for viewing from any angle!

CABLETRAC[™] SYSTEM

Channeled cable management provides quick and easy routing of cables.

	SPECIFICATIONS	
Extension		25" (635 mm)
Tilt/Roll		-15°, +5°/ ±2.5°
Height Adjustment 1" (25 mm)		
Dimensions* (HxWxD)		22.04" x 27.06" x 3.5" (560 x 687 x 89 mm)
Color		Black, Silver
Weight Capacity		200 lbs (90.7 kg)
* 0:		

* Dimensions do not include interface bracket



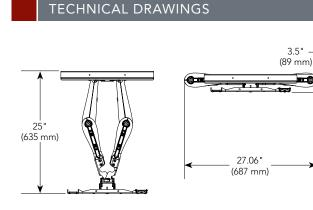
WHAT YOU NEED TO KNOW

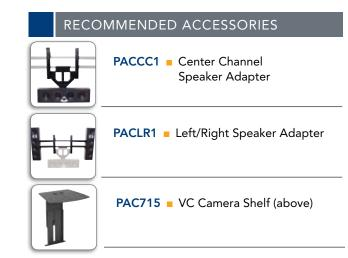
ORDERING OPTIONS

3.5"

Available in custom and universal.

- PNRU = Universal 42 71"
- PNRXXXX = Custom (see MountFinder Pro at www.chiefmfg.com)





For a complete list of TV mount accessories see page 93.





