

## ELECTRIC SCREENS HOME THEATRE

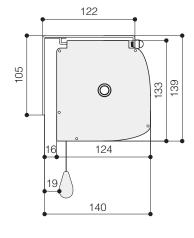
## **MAJOR** HOME CINEMA

from 350 cm, to 400 cm, wide



False ceiling trim kit (optional - for details see p. 48)

## **HOUSING DIMENSIONS**



MOUNTING

WALL

**CEILING** MOUNTING

The measures in the drawings are expressed in millimetres

a brighter and sharper image.

**FRONT FALL** 



FRONT FALL



The MAJOR HOME CINEMA is an electric screen

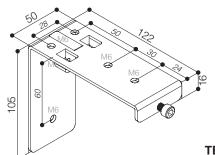
dedicated to the Home Theatre market with high quality

features. It has a 30 cm. black drop on the top of the

projection surface and black side borders that let perceive

Available in 4:3, 16:9, 16:10 ratios or customized sizes.

WALL CEILING BRACKET



**TECHNICAL SPECIFICATIONS** 

- Silent motor system provides a smooth and quiet operation

· Power: 10 Nm · Speed: 17 rpm 230V / 50 Hz · Power supply:

· Consumption: 156 W

· Certification: **IMQ** - Totally manufactured from aluminium

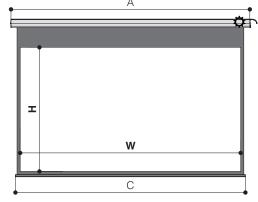
- Housing dimensions: 124x133 mm. (DxH)

- Housing painted with white epoxy powders (RAL 9010)

- Power cable located at the **right** side of the screen housing seen from the front

- Flame-retardant projection surfaces - classification M1 and B1

- Black side borders of 5 cm., black bottom border of 5 cm., black top drop of 30 cm. and black dowel bar: height 35 mm. depth 20 mm.











Kit RF Remote control with external





Nm 9 Rpm 26 Faster and

quiet motor (optional)

INCLUDED

OPTIONAL pag 62-63

DIMENSIONS measures in cm					
4:3 Ratio Viewing area (WxH)	16:9 Ratio Viewing area (WxH)	16:10 Ratio Viewing area (WxH)	Overall dimensions A - C	Approx. net weight (Kg)	
350 x 265	350 x 197	350 x 219	371 - 364	29	
400 x 300	400 x 225	400 x 250	421 - 414	34	

PROJECTION CLOTHS						
Front projection surfaces	Gain		Gain			
Matte White	1.2	Lumi Grey Microperforated	0.8			
Lumi Grey	0.8					
Microperforated	1.1					

Warranty: 5 years on the motor - 24 months on the other components