



RAFFAELLO PROFESSIONAL is an inceiling electric projection screen, that has an innovative mechanical construction which makes it an ideal and unique solution for residential and AV professional environments. Its peculiarity is that, **once mounted inside the false**

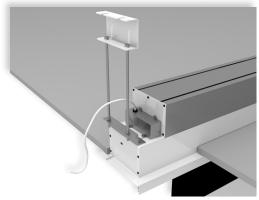
Its peculiarity is that, **once mounted inside the false ceiling, the product is completely hidden** and no visible openings can be seen.

The mechanism is composed by two silent and fast motors, one for the opening of the trap door and the other for rolling down of the projection screen.

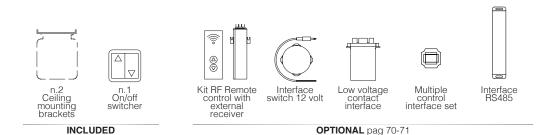
for rolling down of the projection screen.

IMPORTANT: The structure allows substitution of the projection surface rolling pipe without the need to uninstall the product completely.

Available in 4:3, 16:9 and 16:10 formats or bespoke sizes.

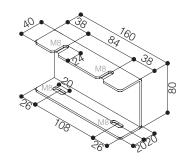


LEFT SIDE VIEW (motor side)

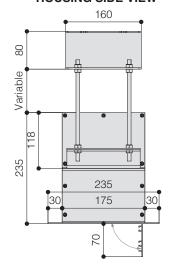




CEILING BRACKET

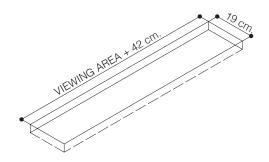


HOUSING SIDE VIEW

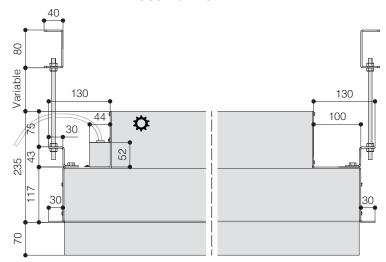


н W C

DIMENSIONS OF THE HOLE TO BE MADE IN THE FALSE CEILING



HOUSING FRONT VIEW



TECHNICAL SPECIFICATIONS

- Silent motor system provides a smooth and quiet operation

· Power: 9 Nm · Speed: 26 rpm 230V / 50 Hz · Power supply: · Consumption: 184 W · Certification: **IMQ**

- In-ceiling housing manufactured from aluminium
- Lower part of the housing, trap door and bezel sprayed with white epoxy powders (RAL 9010)
- White dowel bar: height 35 mm. depth 20 mm.
- Two ceiling mounting brackets with four threaded rods 100 cm. long
- On/Off switcher included
- Motorized trap door included
- Screen standard supplied with cloth dropping down from the front side of the housing
- Flame retardant projection surfaces
- Side black borders of 5 cm. and black dowel bar (optional)
- Minimum height needed into the false ceiling: 25 cm.
 Screen housing available in different colours (optional)

		D	IMENSION:	S measures in	cm	
	1:1 Ratio Viewing area (WxH)	4:3 Ratio Viewing area (WxH)	16:10 Ratio Viewing area (WxH)	16:9 Ratio Viewing area (WxH)	Overall dimensions A - C	Approx. net weight (Kg)
	160 x 160	160 x 120	160 x 100	160 x 90	201 - 164	39
	180 x 180	180 x 135	180 x 112	180 x 101	221 - 184	41
1	200 x 200	200 x 150	200 x 125	200 x 112	241 - 204	44
	220 x 220	220 x 165	220 x 137	220 x 124	261 - 224	47
l	250 x 250	250 x 190	250 x 156	250 x 140	291 - 254	52
	300 x 300	300 x 225	300 x 187	300 x 169	341 - 304	59
	350 x 350	350 x 265	350 x 219	350 x 197	391 - 354	66
	400 x 400	400 x 300	400 x 250	400 x 225	441 - 404	73

PROJE	PROJECTION CLOTHS					
Front projection surfaces	Gain	Rear projection surfaces **no black borders**	Gain			
White	1.2	Rear Plus	1.1			
Matte White	1.2	Front Rear	0.9			
Microperforated	1.1					
Lumi Grey Microperforated	0.8					
Pure KS	1.1					
Pure Matte KS	1.1					
Bright Contrast 3D 0.8*	0.8					
Fibre Matte*	1.25					
Green Screen						

*Limited in height

Warranty: 5 years on the motor - 24 months on the other components



The measures in the drawings are expressed in millimetres.